

866.332.2403 (TOLL FREE); 7am - 7pm Pacific Time, Monday-Saturday

ROUND OUTDOOR PATIO TABLE



CONTENT

I.	DESCRIPTION	2
II.	SPECIFICATIONS	2
А	A. Seating	2
В	B. Dimensions & Drawings	3
	1. Dining Chair Dimensions	4
	2. Armchair Dimensions	4
С	C. Chair Styles	5
D	D. Bench Styles	5
E		
F.	5. Custom Cushions	7
G	G. Tabletop Styles	8
Η	I. Umbrella Hole	9
I.	Finish Options	
III.		
IV.	MATERIALS	
V.	WARRANTY	15
VI.	SHIPPING	16

I. DESCRIPTION

Host a few friends for dinner and drinks, play board games with the family, or enjoy a quiet read outside. Whatever you choose to do with it, our Durable Outdoor Patio Table is versatile enough to meet your demand. It's also made from 36% more wood, which means it's built extra strong, and will last for decades. Water? Wind? Rain? Snow? No problem! This table can take the elements unlike any other on the market.

- Available in sizes to seat up to 14 adults comfortably.
- **Tailor the <u>wood table</u> to your tastes easily with more options** Tabletop style, bench or chair styles, chair quantity, corner styles, umbrella holes, stains/sealants, etc.
- **Materials to last a lifetime -** Our extra thick, finely sanded Redwood that outlasts cedar/teak, stainless hardware and the best weather resistant sealants.
- Simple Assembly.

To get your table, choose your specifics in the menu above, find the price you like, and then send us your choices to look over and customize for you. We'll have detailed plans back in a matter of days, and will start working on your project right away, right here in our studios in California. We deliver anywhere in the Continental US, and can even help you assemble (for a fee), depending on where we're delivering to. Call right now for more info, or contact us online!

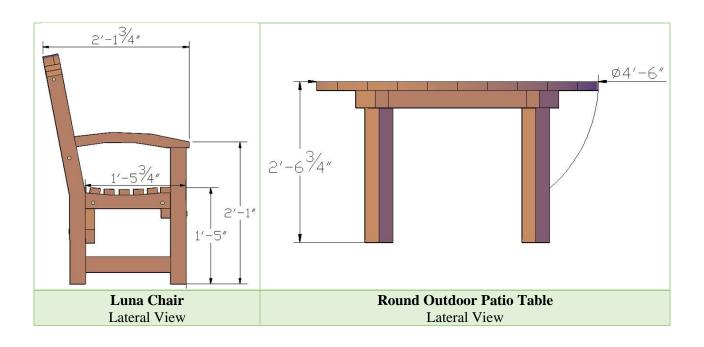
II. SPECIFICATIONS

A. Seating

Number of Adults who can Dine Comfortably. (Based on a std. 36 width table).				
Table Diameter	Benches	Chairs		
2.5 ft.	2	2		
3 ft.	4	2		
3.5 ft.	4	4		
4 ft.	6	4		
4.5 ft.	8	4		
5 ft.	10	4		
5.5 ft.	12	4		
6 ft.	14	4		

B. Dimensions & Drawings

All Round Patio Tables are 30 3/4"H.



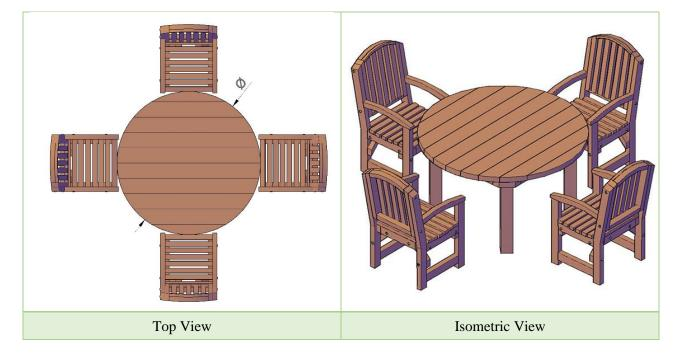


Table Size	Diameter (Exact Measures)	Approx. Weight of Table Alone
2.5 ft.	28 3/4 ~~	55 lbs.
3 ft.	34 1/2~	70 lbs.
3.5 ft.	40 1/4 ~~	90 lbs.
4 ft.	46**	105 lbs.
4.5 ft.	54**	120 lbs.
5 ft.	57 1/2~~	145 lbs.
5.5 ft.	66´´	170 lbs.
6 ft.	69´´	195 lbs.

Round or Arc Picnic Bench Dimensions				
Bench Size	Approx. Weight			
2 ft.	17 lbs.			
2.5 ft.	20 lbs.			
3 ft.	22 lbs.			
3.5 ft.	25 lbs.			
4 ft.	27 lbs.			
4.5 ft.	30 lbs.			
5 ft.	32 lbs.			

1. Dining Chair Dimensions

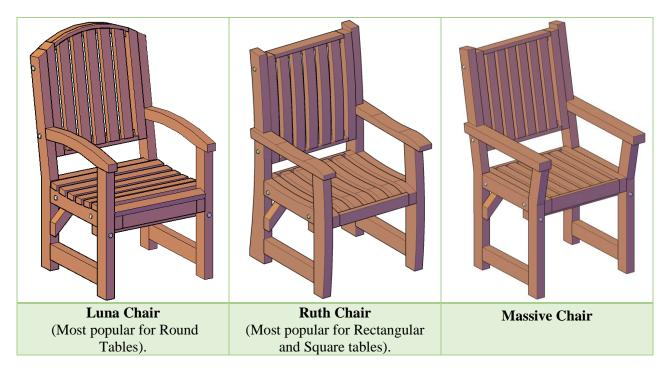
	Massive Chair (Armless) Dimensions	Ruth and Luna Chair (Armless) Dimensions
-	24 1/2"D x 23 3/4"W x 40 1/4"H.	• 23"D x 21 1/4"W x 39 1/2"H.
-	Seat is 16"H x 23 3/4" W x 18"D.	Seat is 16"H x 21 1/4" W x 18"D.
-	Boards are fully 2" thick.	 Boards are fully 2" thick.
•	Approx. Weight: 30 lbs.	 Approx. Weight: 25 lbs.

2. Armchair Dimensions

Massive Armchair Dimensions	Ruth Armchair Dimensions	Luna Armchair Dimensions
 27"D x 25 ½"W x 40 ¼"H including armrests. Seat is 16"H x 23 ¾ W x 18" D. Armrests are 	 23"D x 23"W x 39 1/4"H including armrests. Seat is 16" H X 20"W X 18" D. Armrests are 	 23"D x 22 ½"W x 39 ¼"H including armrests. Seat is 16" H X 19 ½ W X 18" D Armrests are
25.5"H from ground.Approx. Weight: 40 lbs.	25.5"H from ground.Approx. Weight: 35 lbs.	25.5"H from ground.Approx. Weight: 35 lbs.

C. Chair Styles

For all with table sets with chairs, in Advanced Options you'll be able to choose between three different chair styles: Luna, Ruth or Massive and whether you want them with or without arms. The photo below shows L-R: Luna Armchair (Old-Growth Redwood), Ruth Armchair (Redwood), and Massive Armchair (Redwood). Our default chair style is the Ruth chair for our Rectangular tables.



D. Bench Styles



E. Lazy Susan

A **Lazy Susan** is a revolving tray for foods, condiments, etc., placed usually at the center of a round table. You can choose between a 20" and a 25" diameter version. They are 3" tall.




Notes:

- **Umbrella Hole:** If you order an umbrella hole with your table, we will include an umbrella hole also for the Lazy Susan so you can use it with an umbrella. The standard umbrella hole is 2" in diameter for the tabletop. In order for the Lazy Susan to spin unobstructed, we will make the umbrella hole on the Lazy Susan a bit larger (2 1/8" diameter).
- Leave the Lazy Susan Outdoors Year Round? The Lazy Susan has a metal component that allows it to spin. Although this is protected by the wood, it is not recommended that the Lazy Susan be left outdoors year round. It is fine to leave out for days at a time, but for prolonged periods it is best stored indoors when not in use to protect the bearings within.

F. Custom Cushions

If you'd like a cushion for your chairs, please indicate this in the Advanced Options section. Standard cushions come in forest green however you also have the option to visit <u>Trivantage</u> to choose from the hundreds of outdoor fabrics they have for your cushion.







Massive Garden Bench with Cushion

Ruth Armchairs with Cushions

The most popular fabric choice over the years is the Forest Green. For this reason, we've made it our default fabric choice for all cushions. If you'd like a cushion in a color or pattern other than Forest Green, you can choose from thousands of fabrics by visiting our Sunbrella fabric partner Trivantage Upholstery Fabric at: <u>https://www.trivantage.com/fabric-upholstery</u>.

Just write the name and number of the fabric you'd like us to use to make your cushion in the comment box below the cushion selection. Most Sunbrella fabrics are under \$30/yard and are included in the cushion price. If you prefer a premium fabric over \$30/yard, the cost over \$30/yard will be manually added to your order total.

Trivantage fabric is made to sit out in the sun and not fade or fall apart for years. It's machine washable. Each cushion has a zipper so you can remove the foam and wash the fabric.

G. Tabletop Styles



Seamless Tabletop (Most Popular Indoors)



Standard Tabletop (Recommended & Most Popular Outdoors)

Ideal for use in a covered patio or indoors. It can be taken outdoors for a meal or party but isn't designed for outdoor living. The seamless construction creates a beautiful unbroken tabletop surface that is just as strong as our standard tabletop.

Recommended for tables to be left out in the weather. Outdoor tabletop boards need "breathing" room to expand and contract to the constant changes in moisture and temperature. The standard tabletop boards are separated by 1/16-inch to allow for this movement.



Parquet Tabletop Style

A seamless design made with contrasting blocks of varying wood grades to create a beautiful tapestry of color and wood grains. Designed primarily for indoor use, the Parquet table can be taken out for short stints outdoors. Its seamless design makes it ideal for a covered patio or indoor use year round. Any benches for a table set will be in matching parquet bench tops by default. If you prefer benches in a different design, just <u>let us know</u>. The parquet pieces will be naturally varied in color as shown.

Old Country Tabletop Style

An old European design that can be used either outdoors or indoors. It has a perimeter frame with a dividing board across the center of the top widthwise. For indoors, we recommend the Old Country Seamless tabletop option. For year round outdoor applications, please choose the Old Country Standard tabletop design.


H. Umbrella Hole

Want to enjoy an umbrella with your table? We do not sell umbrellas, but we can drill a 1 5/8" or 2" umbrella hole for you at no charge. Simply select this option at check-out. A plug is included with the umbrella hole option see images at right.



*Note: For rectangular picnic or dining tables (not folding) largest than 11ft, umbrella hole option come drilled two equidistant holes instead one at the center.

Many customers prefer to use Umbrellas that are not placed over the table using an umbrella hole. For example:



For Rectangular Shaped Tables.

For Round Tables.

I. Finish Options

All our furniture ships finely sanded to 220 grit for a smooth to the touch finish.

The most popular finish is our Transparent Premium Sealant. This sealant leaves your furniture looking natural and helps keep the beautiful wood surface colors from fading for several years. We use Sickens brand finishes because they are the best finishes on the market. For more information about our finishes and how to keep your furniture looking great year after year, please go to: <u>Care & Finish.</u>

Unfinished (fine sanding only):

If you are applying your own stain or want the surface color to fade to a "weathered look" in a few months. We do not recommend you leave your furniture unfinished outdoors for any extended period regardless of wood quality. Outdoor weather changes constantly and it is best to at least seal the wood to protect it from consistently absorbing and losing moisture.

Transparent Premium Sealant - Recommended for Outdoors:

Below are the 5 grades of wood we offer with the Transparent Premium Sealant applied. The color tones shown are close representations of the color your furniture will look like. There is no extra charge for the Transparent Premium Sealant:



We also offer the Transparent Premium Sealant with the following stains. There is a small charge for adding these stains because it increases the total amount of coats to 4 with the sealant as the final coats:





Tiger Stripe Effect

Douglas-Fir when stained dark creates a "tiger stripe" effect as shown in this photo. It is beautiful and most customers love it. If you are looking for a dark consistent stain and do not want to see a "tiger stripe effect", please go with any of the Redwood grades for a more consistent stain finish.



Primers

- **Off-White Oil-Based Primer:** If you are painting a light color. We apply two coats so that it is ready for one final coat.
- **Gray Oil-Based Primer**: If you are painting a darker color. We apply two coats so that it is ready for the final coat.

Custom Paints

Custom Paint Finish (go to BenjaminMoore.com):

Have Forever Redwood paint your order any color you like. We prefer to use Benjamin Moore paints because they make excellent quality products and offer a huge selection of paints and colors to choose from.



Modern Louvered Pergola – Black Stain



Benjamin Moore: Black Stain, 2131-10

First select the type of paint you want: Benjaminmoore.com

Then click the colors tab and choose from the almost endless amount of colors offered.

Just select the Custom Paint finish option and in the Comment box enter the type of paint and the name and number of the color you would like. We will confirm your custom paint request within 24 hours of receiving your order and we will order the paint for you and apply per the specified directions. You only need to let us know the type of paint and the color name and number and we will do the rest.

III. ASSEMBLY & CARE

Assembly Instructions for: <u>Round Outdoor Patio Table</u> Assembly Instructions for: <u>Round Wood Picnic Bench</u> Assembly Instructions for: <u>Ruth Redwood Dining Chair</u> Assembly Instructions for: <u>Luna Arch Back Wooden Chair</u> Assembly Instructions for: <u>Massive Wooden Dining Chair</u>

All You Need is a Few Tools and a Friend.

Assembly is best done by two people and usually takes about half a day to a day, depending on size. Pergolas need a ratchet wrench, a hammer and a ladder to put them together. In some cases, you might need a drill to attach the posts into concrete. As with all our products, we preassemble pergolas in our shop to ensure everything fits together. All hardware is included and all parts are clearly labeled before it is shipped. We also include detailed step-by-step instructions.

Take a look at our assembly instructions below for specific details. If you plan to pour concrete to hold the posts, the project will require an additional half day prior to assembly. Please do the concrete pour a few days prior to assembly to allow the concrete to cure.

Installation Help.

Special talent is not required to re-assemble our pergolas. But, if you would like help, just let us know. We have our own team for installations in California, Nevada and Southern Arizona and a network of local contractors we recommend for farther afield.

Care: Your Forever Redwood Furniture will last for decades in year-round weather without maintenance.

Depending on the wood grade you choose, even with harsh year-round outdoor conditions, you can expect your furniture to <u>last from ten to forty years without maintenance of any kind</u>.

Being outside year-round is rough on any woods finish. The surface absorbs UV rays, pollution, constant variations in moisture and temperature and it also oxidizes. This is why most wood just doesn't hold up and the surface color slowly changes towards a silver patina over the years. But, with Forever Redwood, you don't have to worry. The silver patina is surface deep only (less than 1/64") and is not indicative of decay. Your set will last decades and is not compromised in any way by the surface color change. For example, we keep our display items as is without refinishing to show off this natural aging (we like the patina!).

Although Forever Redwood is maintenance-free, we recommended you take a few minutes as needed to clean by either hosing down and/or brushing/dusting away accumulated debris (no soap or chemicals needed). If you'd like to keep your set looking its best for decades, please go to: <u>Care and Finish</u>.

IV. MATERIALS

The secret to outdoor longevity begins and ends with the wood. We use generous amounts of the most decay resistant wood available. We encourage our customers to compare photos of our items side by side with any competing product. Thickness counts. Furniture that is thin and light simply won't last in the year round weather.

To keep your furniture beautiful, we use only stainless-steel hardware and the highest quality stains and sealants. We use only the Sickens brand of sealants.

Our primary customer has always been the homeowner that appreciates spending a bit more for quality that will last decades.

Our products are installed with organizations that appreciate longevity like the U.S. Forest Service, U.S. military installations, State and City parks, golf clubs and hotels.

We are favored by many landscape architects and contractors because they can count on exceptional quality and quick personal service to complete projects.

We build each item by hand. This insures your set is finely finished and carefully inspected. Old-fashioned hand building also allows us to adjust the size or design of any item to fit your needs.

Because we are a forestry company, we can offer 5 exceptional wood grades to choose from our carefully managed forests with warranties of up to 30 years against decay in any weather. <u>Click for more about our 5 wood grades.</u>

V. WARRANTY

Wood decay is warrantied up to 30 years depending on the wood grade. No other outdoor furniture manufacturer has warranties like this. The key is the excellent quality of our wood and the extra-thick timber designs of all our pieces.

Wood Grades and Decay Warranty:

- Douglas-fir: 10 years
- Mosaic Eco-Wood: 10 years
- Redwood: 15 years
- Mature Redwood: 20 years
- Old-Growth Redwood: 30 years

Forever Redwood stands behind its products. We are committed to quickly resolving any issues that might occur. For more information please see our <u>Warranty</u> page.

VI. SHIPPING

We offer 4 Shipping Options in the U.S.:

- Rush Shipping (ships in 3 weeks).
- Priority Shipping (ships in 6 weeks).
- Standard Shipping (ships in 10 weeks).
- Free Shipping in the Continental U.S. (ships in 14 weeks).

Notes for Orders requiring drawings or approvals:

All Shade Structure orders (Pergolas, Pavilions, Gazebos and Arbors) require drawings to make sure all details are agreed upon prior to building and to give our customers the ability to customize their structures to meet their needs. We also sometimes make custom changes to Swings, Planters, Benches, Tables and other standard production items per customer requests. If your order has a custom detail or is a shade structure, you will receive your first drawings via email within 5 business days of receiving your completed order with a deposit.

We will go back and forth with you as needed to fine tune the design to your liking prior to building it. Once you sign off on your drawings, your timeline for shipping will begin. Please keep this in mind. If you need a Rush Order and also drawings, it is best you call in your order so that we can organize ourselves to both complete your drawings on an expedited basis and meet your shipping deadline.

Yes, you can have free shipping plus save 3% off your order! We carefully hand build each Forever Redwood item. When you choose a longer ship out date, you give us more time to build. This lowers our cost and we pass the savings to you. If you choose the Wait & Save Shipping option and prefer, we ship out on a specific date (up to 6 months in advance), just enter the date in the Comment Box at Checkout. If no note is included, we'll ship in 3 months.

Orders ship from San Diego, CA. Add 3 to 6 business days transit time (depending on location).

We ship to any country. Canada orders ship in 6 weeks. To see Canadian shipping costs, just add item to cart.

For orders outside the U.S. or Canada, just enter your country in the shipping information section at checkout or in the shopping cart to see your freight cost. We ship outside the U.S. or Canada in 6 weeks. For all international shipments, the shipping companies handle any customs paperwork and then contact you to arrange delivery.

Assembly Service Available Nationwide: All orders over \$3,000. in size can choose to have Forever Redwood assemble for you. Just choose White Glove Service in the Shopping Cart or at Checkout. For more information on White Glove, please go to: <u>WHITE GLOVE</u>.



If your artistically inclined, the crating makes a great canvas to: Lion of the Tribe of Juda by Patricia Vallejo



Some of the ugly guys from our install crew that will scare your children when they come install your order!